

Comprehensive Outdoor Recreation Plan COMMUNITY ENGAGEMENT SESSION

May 11, 2022



Community Planning & Consulfing, LLC

Our Plan For This Evening

- Introduction
- Outdoor Recreation in Wisconsin
- Demographic Update
- Park & Recreation Survey Summary
- Discussion
- Next Steps



What is a CORP?

- Five-year plan for parks, recreation areas, trails, open space assets
- Describes community, geographically and demographically
- Inventory of existing recreation facilities
- Strategy to meet future needs
- Funding opportunities
- Prerequisite for state and federal grants
- Created based on your goals, your objectives

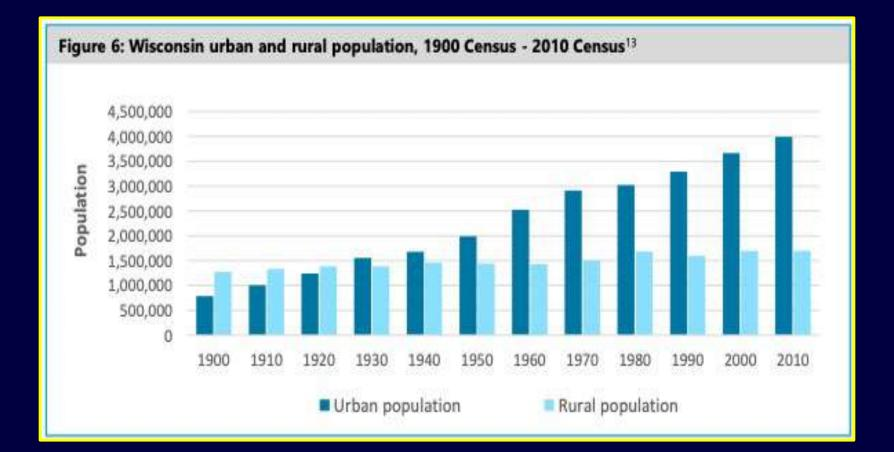


WISCONSIN SCORP



State Survey: Outdoor Recreation in Wisconsin







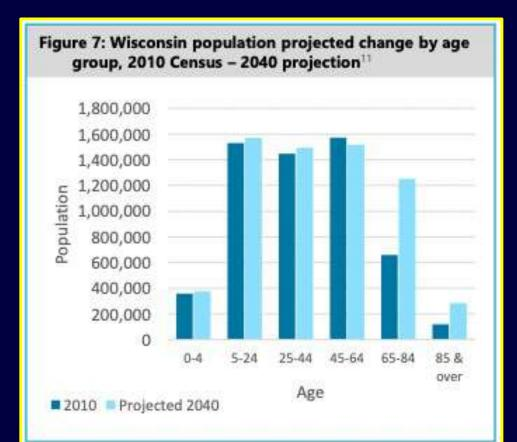


Table 5: Wisconsin resident participation rates of grouped nature-based recreation activities²⁵

Activity group	% of WI residents that participated at least once in last 12 months	
Hiking	68%	
Hiking/walking/running on trails		
Nature observation		
Bird/wildlife watching	66%	
Nature photography	0070	
Gathering berries, mushrooms, etc.		
Boating-related		
Motor boating		
Canoeing/kayaking		
Personal water craft (jet-ski)	61%	
Sailing		
Stand-up paddle boarding		
Waterskiing		
Fishing		
Lake fishing	400/	
Stream/river fishing	49%	
Ice fishing		
Camping		
Tent camping	41%	
RV/pop-up camping		
Dog-related activities		
Walking/running dog on trails	38%	
Visiting a dog park		
Bicycling		
Bicycling on rail-trails or other developed trails		
Mountain biking	35%	
Fat-tire biking/snow biking		
Hunting		
Big game hunting		
Turkey hunting	27%	
Small game hunting		
Migratory bird hunting		
Motorized trail-based activities		
ATVs/UTVs on trails-routes		
Snowmobiling	25%	
4-WD vehicles on trails-routes		
Motorcycles on trails-routes		

2019-23 SCORP Top Priorities

- Focus on natural resources and habitat
- Provide more places near urban centers to support nature-based recreation
- Meet increasing demand for trails (nonmotorized and motorized)
- Increase shore access for fishing, boating, swimming
- Support local recreation efforts





SCORP Regions



Trends in Lower Lake Michigan Coastal

Strong Increase

- Bicycling winter, fat tire
- Bicycling mountain biking

<u>Moderate Increase</u>

- Canoeing, kayaking, paddle boarding
- Bicycling recreational, rail-trail
- Picnic area, day use areas, beach areas
- Target archery at designated ranges
- Bird, wild life watching



Slight Increase

- Camping RV / pop-up
- Camping tent
- Dog walking on trails
- Hiking, walking, running on trails
- Fishing
- Nature photography
- Swimming in lakes, ponds, rivers



Slight Decrease

- XC Skiing groomed trails
- Hunting turkey
- Hunting small game
- Hunting big game

<u>Moderate Decrease</u>

- Horse riding
- XC skiing ungroomed trails
- Trapping
- Snowmobiling



Land & Water Conversation Fund Priorities

- Meet the needs of urban areas
- Provide opportunities that serve diverse populations
- Develop facilities in areas with limited outdoor recreation opportunities
- Provide multi-use facilities
- Meet outdoor recreation needs identified by local communities



LWCF Eligible Projects

- Projects providing opportunities for public outdoor recreation
- Property with frontage on rivers, streams, lakes providing water-based outdoor recreation
- Property providing special recreation opportunities, such as floodplains, wetlands areas adjacent to scenic highways
- Natural areas and outstanding scenic areas for public access



 Development within urban areas for day use picnic areas

- Property with frontage on rivers, streams, lakes providing water-based outdoor recreation
- Nature-based recreation trails
- Basic outdoor recreation facilities
- Renovation of existing facilities in danger of being lost for public use



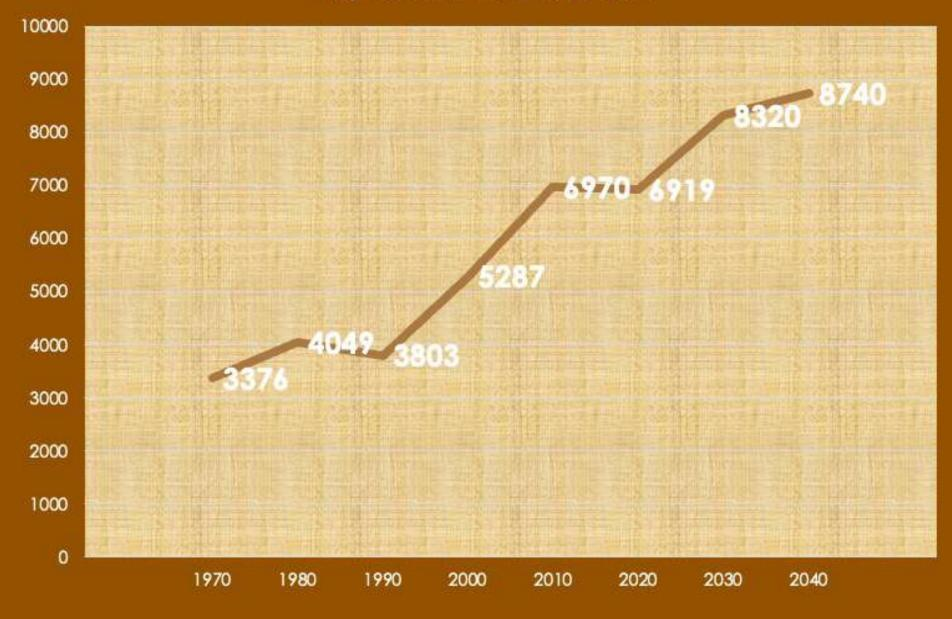
DEMOGRAPHICS



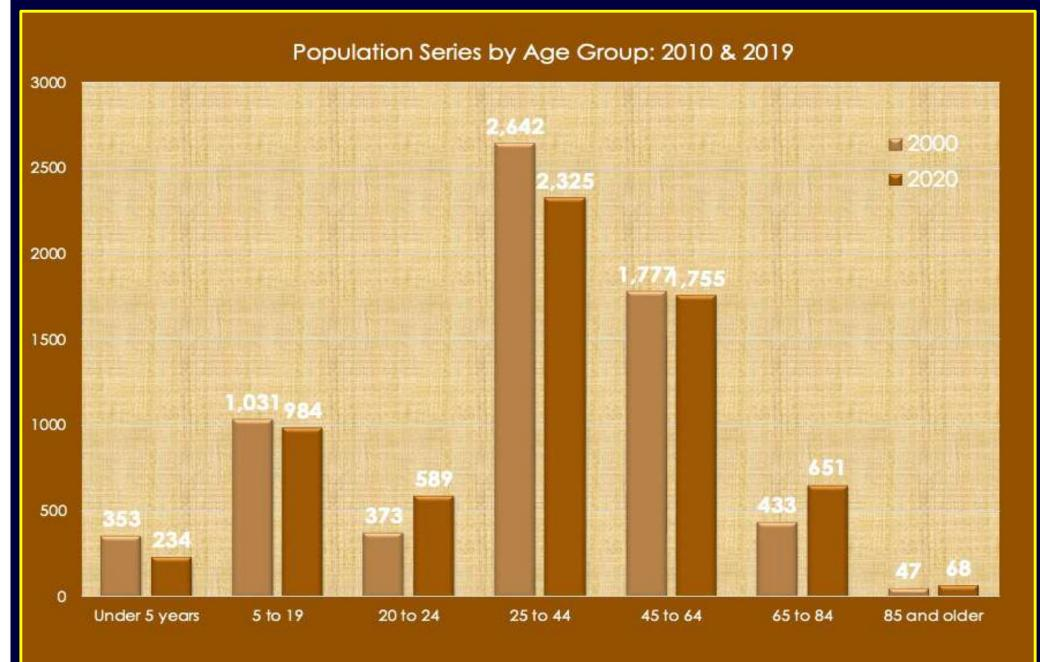
Community Planning & Consulfing, LLC

Population

Population Series: 1970-2040



Population by Age Group



General Demographics	2000	2020
Housing Units:	2,255	1,965
Median age:	36.1	37.2
Median HH Income:	\$51,345	\$73,175
Bach. Degree or higher:	10.0%	20.4%
Race / Ethnicity		
- White	78.8%	71.7%
- Black / African American	15.9%	17.0%
- Asian	1.0%	1.9%
- American Indian	<0.1%	<0.1%
- Hawaiian, Pacific Islander	<0.1%	<0.1%
- Some other race	1.0%	1.9%
- Two or more races	2.2%	6.7%
- Hispanic / Latino	6.1%	10.2%





PARK & REC SURVEY (187 responses)



- **1. How satisfied are you with availability of parks** in the Village?
- Very satisfied or Satisfied 76.8%
- **Unsatisfied or Very unsatisfied** 18.4%
- No opinion 4.9%
- 2. How often do you, personally, visit a Village park?
- 3.2% Daily 27.6% Weekly Once or twice a month 28.6% 29.7% A few times a year 11.9% **Rarely or never**



3. How close is nearest Village park to you?

- Within walking or biking distance
 Within biking but not walking distance
- Driving distance
- I don't know

79.0% 9.7% 13.4% 0.0%



4. Which Village parks, trails, recreation areas have you visited during past year ?

South Park	64.2%
Fireman's Park	59.8%
North Park	52.0%
Off Broadway Park	30.2%
Kirkorian Nature Preserve	29.1%
East Park / Skate Park	24.6%
Hiawatha Ponds	19.6%
St. Bonaventure Pond	14.5%
Parkersville Pond	1.1%



5. For which of the following do you visit a Village park?

Fresh air, being outside	69.0%
Playgrounds	51.6%
Walking, hiking	48.4%
Park paths and trails	42.4%
Spend time with family, friends	41.3%
Exercise	39.7%
Relaxation	37.5%
Baseball field	32.6%
Sledding hill	24.5%
Nature viewing, bird watching, photo	21.7%



Biking	17.9%
Entertainment	16.8%
Basketball court	16.3%
Picnics	14.1%
Skate park and flat trick pad	10.9%
Park shelters	9.8%
Facility rentals, family gatherings	9.2%
Tennis courts	7.6%
Meet new people	5.4%
Sand volleyball	4.3%
Fitness area	3.3%
Soccer fields	2.7%
Horseshoes	1.6%



Oi	thers	
	Pets, dog park	1.5%
	Village events, holiday events	1.0%
	All of the above	0.5%
	Fireworks	0.5%
	Fishing	0.5%
	Pickle ball	0.5%
	Practice golf	0.5%
	Softball	0.5%



6. Which of the following prevent you from using Village parks?

Nothing prevents me, I use parks	52.6%
Facilities/amenities desired not offered	17.9%
Don't know what is offered/available	17.3%
Use facilities in another community	9.2%
Accessibility	8.7%
Too busy	8.1%
Safety concerns	6.9%
Difficulty finding parking	5.8%
Not interested	3.5%



Others:

Quality of equipment, facilities	2.5%
Bathrooms (access, cleanliness)	1.5%
Kids aren't little anymore	0.5%
Live in Mt. Pleasant	0.5%
Over-booked, don't have the time	0.5%
Parking	0.5%



7. Which of the following would you or someone in your family engage in?

Food trucks in parks	64.7%
Community festivals, events	51.1%
Swimming (indoor pool)	46.7%
Nature trails	46.2%
Swimming (outdoor pool)	45.7%
Splash pad	44.6%
Water park	44.0%
Mini Golf	42.9%
Outdoor movies, music, performances	37.0%
Fishing	34.2%
Adventure (climbing wall, obstacle course)	28.3%



Sledding	28.8%
Ice skating	28.3%
Community center	27.7%
Nature viewing, photography	26.6%
Hiking, XC skiing, snowshoeing	25.5%
Disc golf	24.5%
Yoga, Tai Chi, Pilates, martial arts, etc.	23.4%
On-road bicycling for exercise	22.8%
ATV / UTV trails	21.7%
Wellness programs	21.7%
All abilities park	17.9%
Flower gardening	17.4%



Card games, board games	16.8%
Pickle ball	16.8%
Outdoor art, street art	16.3%
Sand volleyball	15.8%
Archery	15.2%
Off-road bicycling	15.2%
Skate park	12.5%
Dancing	10.3%
Geo caching	9.2%
Operating RC vehicle or drone	9.2%
Woodworking	7.6%
Bocce ball, croquet	7.1%
Shuffle board	6.0%



Others:

- More basketball courts
- Biergarten [beer garden]
- Football field, soccer pitch
- Holiday festivals Indoor driving range
- More tennis courts
- Things are fine as they are

1.5%
 1.0%
 0.5%
 0.5%
 0.5%
 0.5%
 0.5%



8. Which of the following would you like to see at Village parks?

Restrooms	59.3%
Playground equipment	49.4%
Benches, seating	48.3%
Sidewalks, paths, trails	44.8%
Grills, picnic tables	33.7%
Shelters, pavilions, gazebos	29.7%
Lighting	29.1%
Landscaping, incl. trees, native prairies	27.9%
Park maintenance	26.7%
Waste an recycling receptacles	23.8%
Safety and security	19.8%
Parking improvements	18.6%



•	Accessibility and barrier-free recreation Educational, interpretive signs	16.3% 5.8%
Ot	hers:	
	More and safe walking and biking paths	1.0%
	Ice rink	0.5%
	Over-50 park area	0.5%
	Bike racks at all parks	0.5%
	Safe access for kids, police at skate park	0.5%
	Covering for baseball dugouts	0.5%
	Beer garden	0.5%
	Parking	0.5%
	Bigger dog parks	0.5%
	No chemicals at parks (Round-Up)	0.5%



9. The Covid-19 pandemic has made you:

More likely to engage in outdoor recreation 47.0%
 No more or less likely... 48.6%
 Less likely... 2.7%
 I don't know 3.2%

10. How supportive are you of the Village creating new parks and recreation areas?

Very supportive or supportive 91.4%
 Unsupportive or Very unsupportive 3.8%
 No opinion 5.9%



11. How supportive are you of the Village acquiring land to provide public access to natural areas and open space?

Very supportive or supportive 89.3%
 Unsupportive or Very unsupportive 4.8%
 No opinion 6.4%

12. How supportive are you of developing a Village-wide system of interconnected walking and bicycling paths?

- Very supportive or supportive
- Unsupportive or Very unsupportive
- No opinion

90.3% 7.0% 3.2%



13. If appropriate facilities, amenities, and opportunities were available, how willing would you be to use Village parks and outdoor recreation areas during winter months?

Very willing or Willing 84.9%
 Unwilling or Very unwilling 9.2%
 No opinion 5.9%

14. Where should the Village prioritize future parks and recreation funding?

High Priority or Priority

Upgrade existing facilities	81.8%
Preserving natural resources	76.5%
Developing new paths, trails	71.0%
Expanding programs, services	62.0%
Providing indoor recreation facilities	58.0%
Developing new parks	51.3%



15. Compared to other Village priorities, how important do you think it is to develop and maintain parks, trails, open space, recreation facilities, and services?

- Very important or Important
- Unimportant or Very unimportant
- No opinion

94.0% 3.8% 3.3%



16. How supportive are you of the Village partnering with nearby communities and Racine County to create new outdoor recreation facilities and opportunities?

Very supportive or Supportive	80.9%
Unsupportive or Very unsupportive	12.0%
No opinion	7.1%



17. How supportive are you of the Village partnering with local businesses, organizations, and community groups to create new outdoor recreation facilities and opportunities?

- Very supportive or Supportive
- Unsupportive or Very unsupportive
- No opinion

92.3% 4.4% 3.3%





Questions?

Next Steps

- Visual Preference Survey Late May
- Preparation of first draft June / July
- First Draft Working Session July
- Presentation of First Draft August
- Adopted CORP September

